

Company Presentation

October 2024



Forward-looking statement

This announcement and any materials distributed in connection with this presentation may contain certain forward-looking statements. By their nature, forward-looking statements involve risk and uncertainty because they reflect the company's current expectations and assumptions as to future events and circumstances that may not prove accurate.

A number of material factors could cause actual results and developments to differ materially from those expressed or implied by these forward-looking statements.



Global leader in antigen presenting cell (APC)-targeted immunotherapy technology



NYKODE THERAPEUTICS (NYKD-OL, MKT CAP ~\$140M1)



Differentiated immunotherapies targeting antigens to Antigen-Presenting Cells (APCs) direct tailor-made immune responses with focus on oncology and autoimmune diseases



Broad pipeline de-risked through strong durability and survival data

◆ Lead asset VB10.16 focused on high-unmet need indications, including locally advanced cervical cancer and r/m head and neck cancer



Strategic partnerships with top tier US biopharma companies²

- Personalized cancer vaccine in partnership with Genentech
- ♦ Multiprogram (oncology and infectious diseases) collaboration with Regeneron







Autoimmune diseases constitute a potential new therapeutic vertical in high-unmet need indications (e.g., MS, T1D)



Well-capitalized with a cash position of \$136.5m at June 30, 2024

^{1.} Based on closing share price of NOK 4.48 on September 30, 2024 and USD/NOK exchange rate of 10.51

^{2.} Note: Genentech has an exclusive license to VB10.NEO. Collaboration and license to 5 programs with Regeneron.

Nykode executive management

Experienced and international management team



Michael Engsig
CEO







>KLIFO



Agnete Fredriksen
CSO & BD







Klaus Edvardsen
Chief R&D Officer











Harald Gurvin







Louise Stubbe CLO











Ulrich Blaschke CTO







Top-tier collaborations for cancer and infectious disease vaccines valued at potentially >\$1.64 bn plus royalties

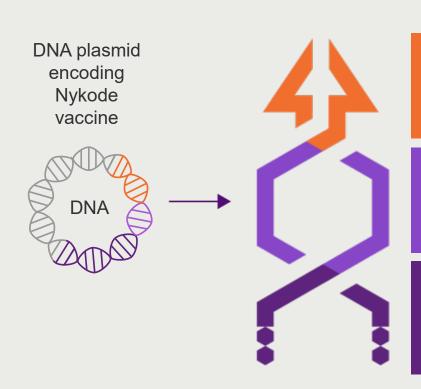
Partner	Collaboration	Terms	Clinical Development
REGENERON	Multi-target license and collaboration agreement to develop 3 oncology and 2 novel infectious disease programs	 \$925M~ \$30M upfront \$20M equity investment Potentially more than \$875M in milestone payments Tiered high single-digit to low double-digit royalties 	Regeneron to develop and potentially commercialize products Nykode to supply technology and product supply through Phase 1 trials
Genentech A Member of the Roche Group	Worldwide, exclusive license and collaboration agreement to develop VB10.NEO, Nykode's individualized neoantigen cancer vaccine	 \$715M~ \$200M upfront/near term \$515M in potential payments and milestones Tiered low double-digit royalties 	Nykode to conduct clinical trials through Phase 1b Genentech to subsequently conduct clinical, regulatory, manufacturing and commercialization activities

Broad pipeline targeting early to late-stage cancer treatment

	Asset	Indication	Rights	Preclinical	Phase 1	Phase 2	Phase 3	Upcoming Catalyst
Oncology								
		HPV16+ cervical cancer	nykode				C-02	Publication of final data
Off-the-shelf	VB10.16	HPV16+ head and neck cancer	nykode			C-03		Dose level recommendation (2H 2024)
		HPV16+ locally advanced cervical cancer	nykode				C-05	Protocol in development. Final design in 2H 2024
	Regeneron programs	Undisclosed	nykode REGENERON					
Individualized	VB10.NEO	Incurable locally advanced and metastatic tumors	Genentech A Member of the Roche Group			N-02		
Infectious Disease								
Regeneron pro	grams	Undisclosed	nykode REGENERON					
Autoimmune								
Internal		Undisclosed	nykode					Update in Q4

^{1.} Wholly-owned by Nykode. Roche supplies atezolizumab; 2. Wholly-owned by Nykode. Merck (MSD) supplies pembrolizumab; 3. Collaboration with Regeneron; 4. Genentech has an exclusive license to VB10.NEO.

Modular vaccine technology allows APC-targeting to direct immune responses



Targeting unit to attract and bind APCs

Ability to tailor the targeting unit enables induction of different immune response profiles to specific diseases¹

Dimerization unit for crosslinking targeted receptors on the surface of the APC

To facilitate strong bivalent binding

Antigenic unit presents globular antigens or set of T cell epitopes

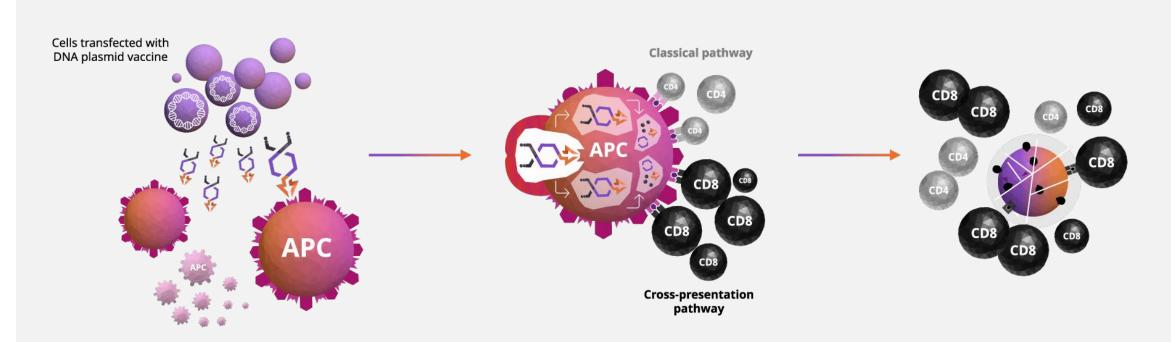
Antigens of choice from cancer, viruses, bacteria, parasites or autoimmune

disease

Nykode's immunotherapy candidates may be delivered through DNA, mRNA, viral vectors or as recombinant proteins

Nykode's cancer vaccine platform induces a rapid, robust and long-lasting CD8 T cell response against cancer cells

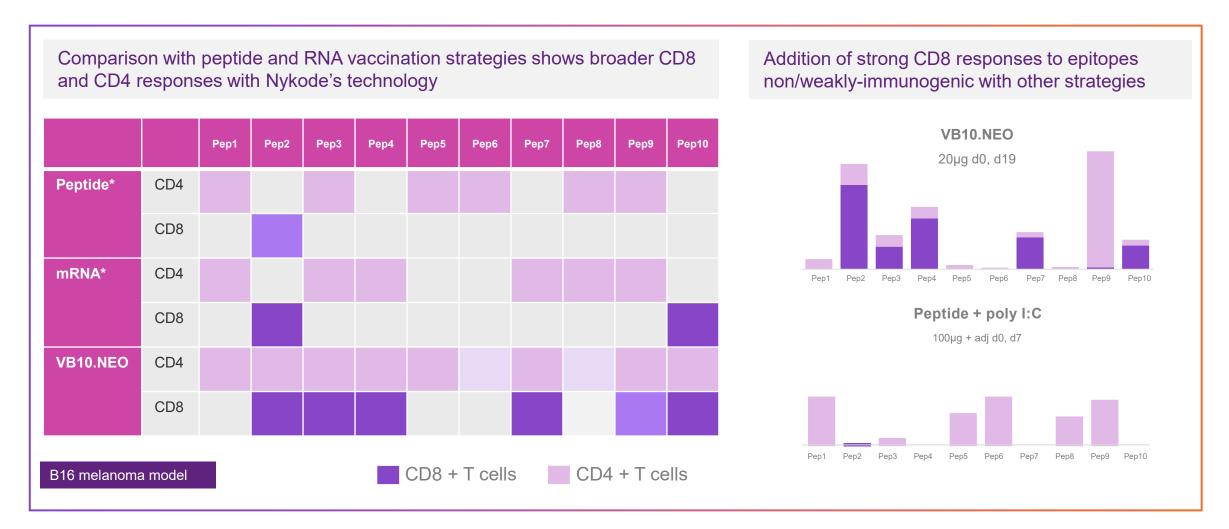
MECHANISM OF ACTION – T CELL INDUCTION



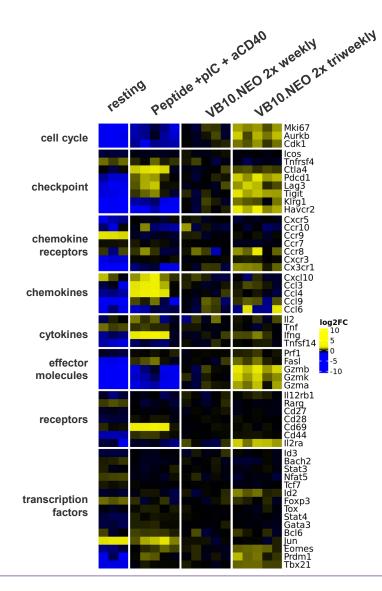
1 Cells encode and secrete Vaccibody proteins, which attract a high concentration of APCs.

- The APCs process and present the vaccine antigens to T cells and effectively activate CD8 killer T cells via cross-presentation.
- 3 The T cells attack cancer cells or pathogen-infected cells expressing the antigens.

APC receptor targeting induces broader and stronger CD8 responses than non-targeted mRNA and peptide vaccines

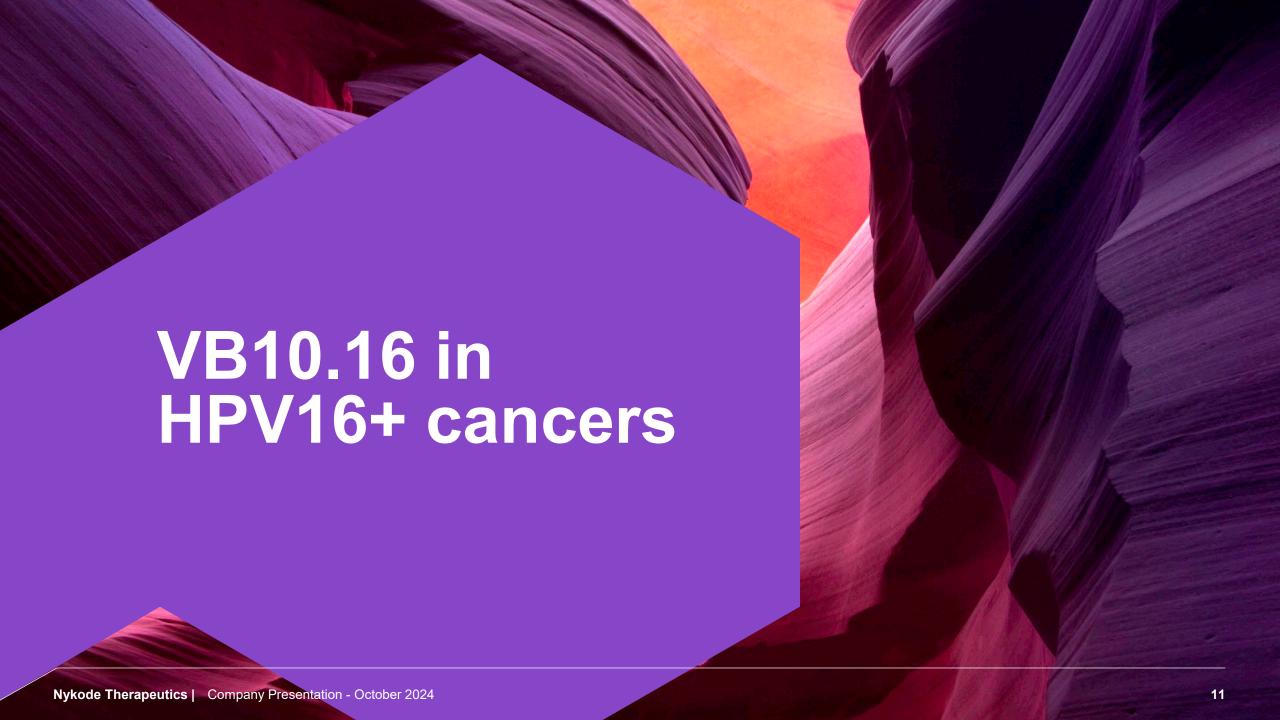


APC targeted vaccine induce potentiated CD8 T cell phenotypes



- Prominent increased expression of cell cycle, checkpoint and effector genes with VB10.NEO compared to peptide + adjuvant vaccines
- CD8 T cell transcription factor profile consistent with higher differentiation towards effector/effector memory phenotypes
- Tri-weekly dosing regimen is optimal inducing increased expression of activation and effector genes
- Pathway enrichment suggest that tri-weekly regimen potentially enhances immune responses, cell differentiation, proliferation, cell signaling and metabolic processes, promoting a stronger and more effective immune response

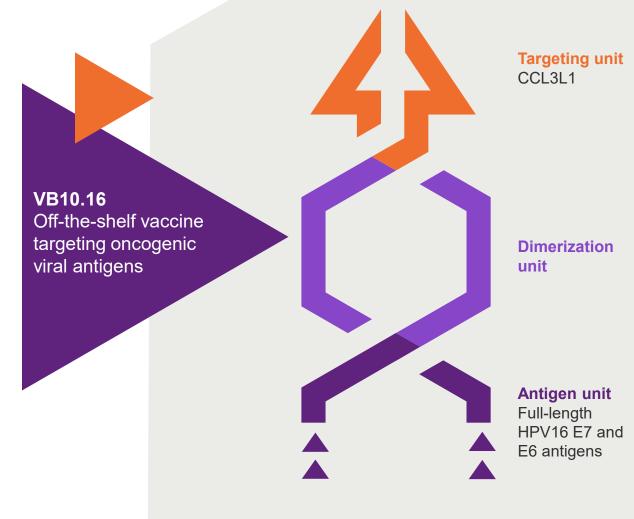




VB10.16: Therapeutic vaccine candidate for HPV16+ cancers

Off-the-shelf therapeutic cancer DNA vaccine against HPV16 induced malignancies

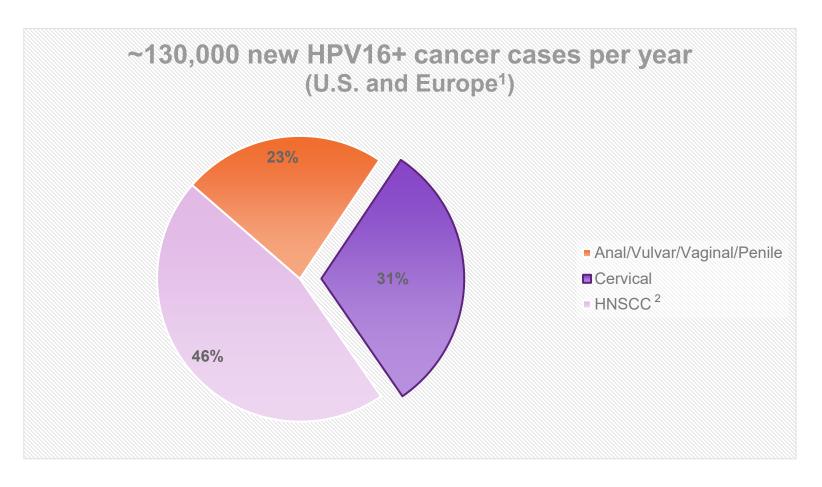
- HPV16 is the most prevalent oncogenic HPV strain
- Targeting the cancer-specific full-length HPV16 E7 and E6 antigens
- Promising Phase 2a data demonstrating strongly competitive efficacy vs. existing standards of care
- Wholly-owned by Nykode



HPV16+ cervical cancer is a significant unmet need

Cervical cancer incidence in US and continental Europe

- 4th most common cancer in women worldwide
- 4th leading cause of cancerrelated death
- Prognosis is poor for recurrent and/or metastatic (R/M) cervical cancers, 5year survival <5%



¹ HPV information centre https://hpvcentre.net/statistics/reports/XEX.pdf?t=1680531103948; American Cancer Society, Cancer Facts & Figures 2020 https://www.cancer.org/; Head Neck Pathol. 2012; 6:55; https://www.ncbi.nlm.nih.gov/pmc/articles/PMC3394159/; J Natl Cancer Inst. 2015 Jun; 107(6): djv086 https://www.ncbi.nlm.nih.gov/pmc/articles/PMC4838063/; Internal analysis ² Head and neck squamous cell carcinoma

Nykode Therapeutics | Company Presentation - October 2024

HPV16+ incidence expected to rise despite preventive vaccination efforts

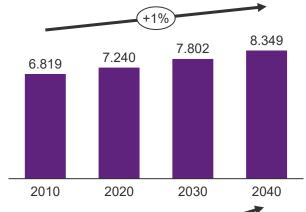
- The preventive vaccines do not exert therapeutic effects in patients with pre-existing HPV infections and HPVassociated lesions, as neither infected basal epithelial cells nor cervical cancer cells express detectable levels of the HPV L1 structural protein.
- Given the decades-long lag between HPV infection and the development of cancer as well as the limited uptake of the vaccination, prophylactic vaccination will have minimal impact on cervical cancer rates for decades¹.
- There is therefore a medical need to develop therapeutic HPV vaccines for the control of existing HPV infection and associated malignancies.
- EU HPV16+ HNSCC trends are similar to US

- 1. Massad L et al. Gynecologic Oncology 2009
- 2. Global data, Cervical Cancer (US), 2022, internal analysis
- 3. Damgacioglu et. al The Lancet Regional Health Americas 2022;8: 100143

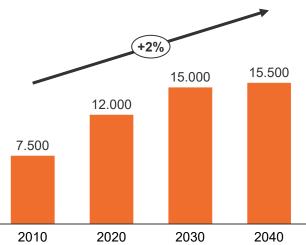
HPV16+ incidence is slowly increasing in CC and HNSCC







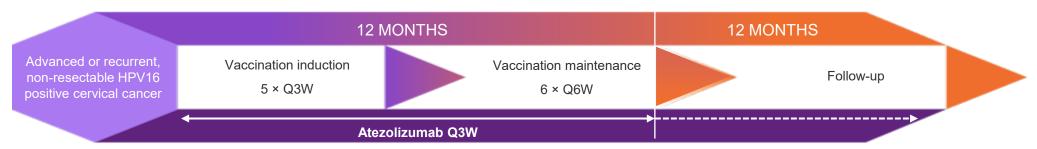




VB C-02: VB10.16 plus atezolizumab (Tecentriq®) in advanced cervical cancer

A Multi-Centre, Single Arm, Open-label Phase 2a Trial of the Combination of VB10.16 and atezolizumab in Patients with Advanced or Recurrent, Non-resectable HPV16 Positive Cervical Cancer (NCT04405349)

- Objectives: Safety/tolerability, immunogenicity and efficacy
- **Primary endpoints:** Incidence/severity of AEs, overall response rate (ORR) as per RECIST 1.1 by blinded independent central review (BICR)
- Secondary endpoints:
 - Duration of response (DOR)
 - Progression-free survival (PFS)
 - Overall survival (OS)
 - Evaluate immunogenicity of VB10.16 in combination with atezolizumab by analysing HPV16 E6/E7-specific cellular immune responses
- Conducted in Europe in 6 countries (Germany, Belgium, Bulgaria, Czech Republic, Poland and Norway)
- Fully enrolled with 52 patients
- Enrolled patients received treatment with 3 mg VB10.16 in combination with 1200 mg atezolizumab up to 48 weeks, with atezolizumab monotherapy dosed every 3 weeks, and a follow up period of up to 12 months



Recent clinical progress has increased survival outcomes in advanced cervical cancer patients, but room for significant improvement remains

Patients that have failed 1 or more line of systemic treatment have limited Progression Free Survival and Overall Survival with current approved treatments



mPFS of >4 months and mOS of >14 months combination with a favourable safety profile regarded as highly competitive / best-in-class

Notes: ¹ Tewari et al. Survival with cemiplimab in recurrent cervical cancer. N Engl J Med 2022. Chemotherapy at investigator choice as control arm; ² Keynote-158 study update (Chung et al. Efficacy and safety of pembrolizumab in previously treated advanced cervical cancer: Results from the phase II KEYNOTE-158 study. J Clin Oncol 2019; Chung et al. Pembrolizumab treatment of advanced cervical cancer: Updated results from the phase II KEYNOTE-158 study. Gynecol Oncol 2021); ³ Coleman et al. Efficacy and safety of tisotumab vedotin in previously treated recurrent or metastatic cervical cancer (innovaTV 204/GOG-3023/ENGOT-cx6): A multicentre, open-label, single-arm, phase 2 study. Lancet Oncol 2021. (Tabernero et al. Phase II multicohort study of atezolizumab monotherapy in multiple advanced solid cancers. ESMO Open. 2022 did not report PD-L1+ patient data).

VB10.16 evaluated in pretreated advanced cervical cancer patients, with ~40% PD-L1 negative

Baseline characteristics

PATIENT CHARACTERISTICS ¹		SAF ² (n = 52)
Median age, years (range)		47.5 (27-83)
Histology	Squamous cell carcinoma	81% (42/52)
	 Adenocarcinoma 	15% (8/52)
	 Adenosquamous carcinoma 	2% (1/52)
	 Unknown 	2% (1/52)
Prior lines of SACT	• 0	4% (2/52)
(range 0-5) ³	→ 1	50% (26/52)
	→ ≥ 2	46% (24/52)
ECOG PS	+ 0	56% (29/52)
	• 1	44% (23/52)
PD-L1 expression ⁴	◆ PD-L1+	48% (25/52)
	• PD-L1-	39% (20/52)
	 Unknown 	14% (7/52)

ECOG PS: Eastern Cooperative Oncology Group performance status; SACT: systemic anticancer therapy.

Note: 1 Total may not sum to 100% due to rounding; 2 Safety analysis set; 3 Prior lines of therapy did not include CPI. 4 PD-L1 expression was evaluated using Ventana clone SP263.

VB10.16 was generally well-tolerated

VB10.16 plus atezolizumab tolerability profile was consistent with checkpoint inhibitor monotherapy¹

Treatment-related Adverse Events assessed as related to VB10.16 (n = 52)

System Organ Class Preferred Term	Grade 1-2 n (%)	Grade 3-4 n (%)
All AEs related to VB10.16	15 (31%)	1 (2%)
General disorders and adm. site conditions.	10 (19%)	-
Administration site pain	2 (4%)	_
• Fatigue	1 (2%)	_
Injection site bruising	2 (4%)	_
Injection site discomfort	3 (6%)	_
 Injection site haematoma 	1 (2%)	_
Injection site pain	2 (4%)	_
Injury, poisoning and procedural complications	1 (2%)	-
 Infusion related reaction 	1 (2%)	_
Metabolism and nutrition disorders	1 (2%)	-
 Decreased appetite 	1 (2%)	_
Musculoskeletal and connective tissue disorders	2 (4%)	1 (2%)
Arthralgia	_	1 (2%)
• Myalgia	2 (4%)	_
Skin and subcutaneous tissue disorders	4 (8%)	-
Erythema	1 (2%)	_
• Pruritus	2 (4%)	_
• Rash	2 (4%)	_

VB10.16 in combination with atezolizumab was generally well-tolerated and showed a favourable tolerability profile

- Treatment-related AEs of any grade related to either VB10.16 or atezolizumab were seen in 67% of patients
- Most treatment-related AEs were mild or moderate (gr. 1-2)
 - Five patients (10%) experienced treatment-related AEs of gr.
 3 related to atezolizumab
 - Of these, 1 event of gr. 3 arthralgia was additionally reported as related to VB10.16
- No serious AEs were reported related to VB10.16
- No deaths were related to either VB10.16 or atezolizumab

Note: 52 patients were included in the safety population; Median number of VB10.16 doses given was 5 (range 1-11); AE = adverse event; ¹ Tabernero et al. Phase II multicohort study of atezolizumab monotherapy in multiple advanced solid cancers. ESMO Open. 2022.

VB10.16 C-02 data compare strongly to CPI monotherapy as well as expected SoC in ≥2L r/m cervical cancer

	VB10.16 plus atezolizumab in PD-L1+
	(analysis from April 2023*)
Trial name	C-02
ORR	29%
mPFS	6.3 mo
mOS	Not reached (25.0+ mo)

CF			
Atezolizumab in PD-L1 + ^{†††}	Pembrolizumab in PD-L1+**	Cemiplimab in PD-L1+ ^{††}	Tisotumab vedotin (PD-L1 agnostic) ‡‡
Skyscraper-04, atezolizumab arm	Keynote-158	Empower-Cervical 1, cemiplimab arm	InnovaTV 301, tisotumab vedotin arm
16%	17%	18%	18%
1.9 mo	2.1 mo	3.0 mo	4.2 mo
10.6 mo	11.0 mo	13.9 mo	11.5 mo

*Updated analysis (March 2024) closely mirrors previously reported positive outcome.

Notes: The data shown on this slide represents third-party clinical trials involving different trial designs and patient populations. These trials are not head-to-head evaluations of VB10.16 against standard of care

ttt Salani et al. Efficacy and safety results from Skyscraper-04: An open-label randomized phase 2 trial of tiragolumab plus atezolizumab for PD-L1-positive recurrent cervical cancer. IGCS 2023.

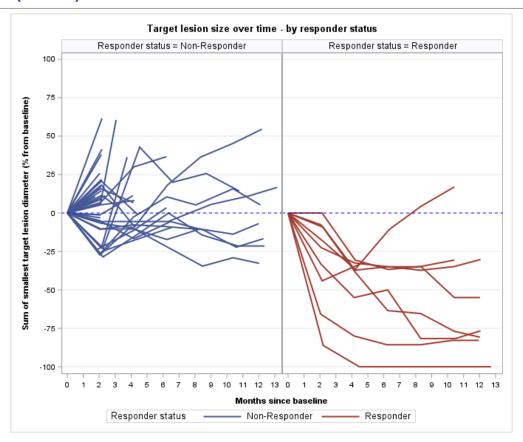
^{**} Chung et al. Efficacy and safety of pembrolizumab in previously treated advanced cervical cancer: Results from the phase II KEYNOTE-158 study. J Clin Oncol 2019

^{††} Tewari et al. Survival with cemiplimab in recurrent cervical cancer. N Engl J Med 2022

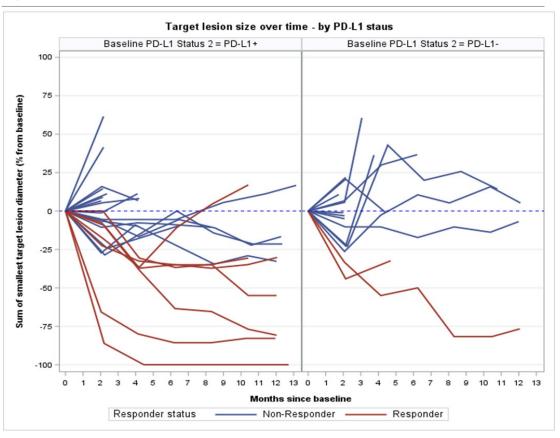
^{‡‡} Confirmatory phase 3 RCT evaluating tisotumab vedotin vs. investigator's choice chemotherapy (topotecane, vinorelbine, gemcitabine, irinotecan, or pemetrexed). Ignace Vergote: innovaTV 301/ENGOT-cx12/GOG-3057: A Global, Randomized, Open-Label, Phase 3 Study of Tisotumab Vedotin vs Investigator's Choice of Chemotherapy in 2L or 3L Recurrent or Metastatic Cervical Cancer. ESMO 2023.

VB10.16 coupled with CPI led to lasting responses

All (n = 47)



By PD-L1 status (n = 40)

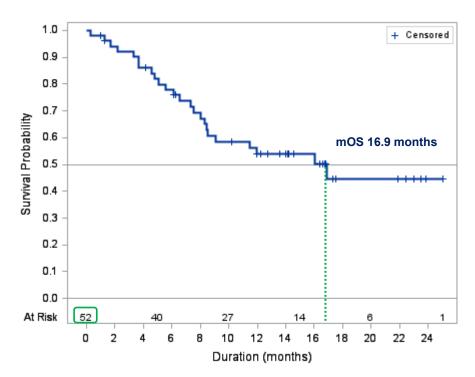


Note: 7 out of 47 responders had PD-L1 unknown status, 40 out of 47 had known PD-L1 status

VB10.16 led to prolonged overall survival in advanced cervical cancer patients

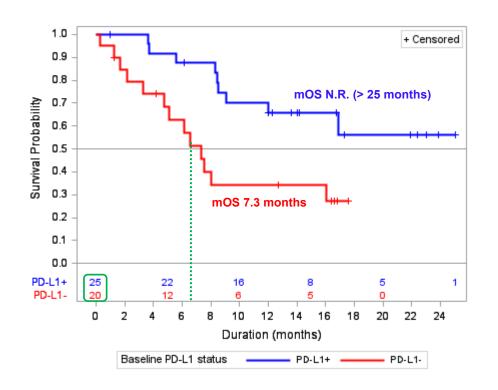
Median overall survival of 16.9 months in overall population, mOS not reached (> 25 months) in PD-L1+ patients

Overall survival

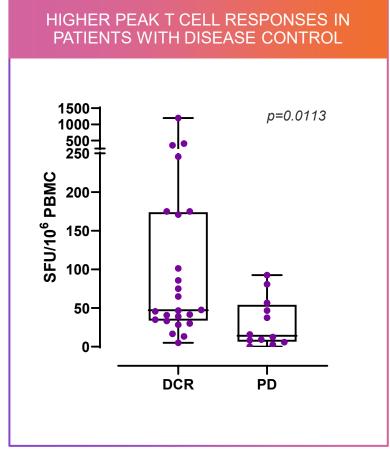


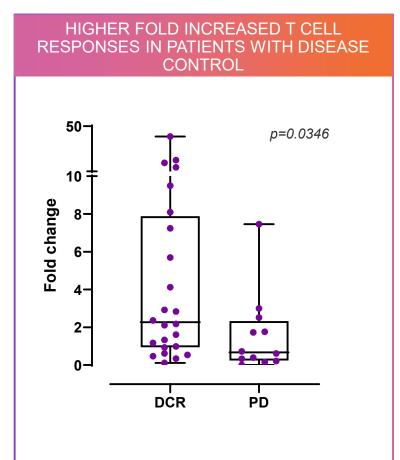
Note: All patients evaluated for OS, n = 7 where PD-L1 status unknown

Overall survival (PD-L1+ vs. PD-L1-)



VB10.16 induced HPV16-specific T cell responses that are significantly correlated with clinical response



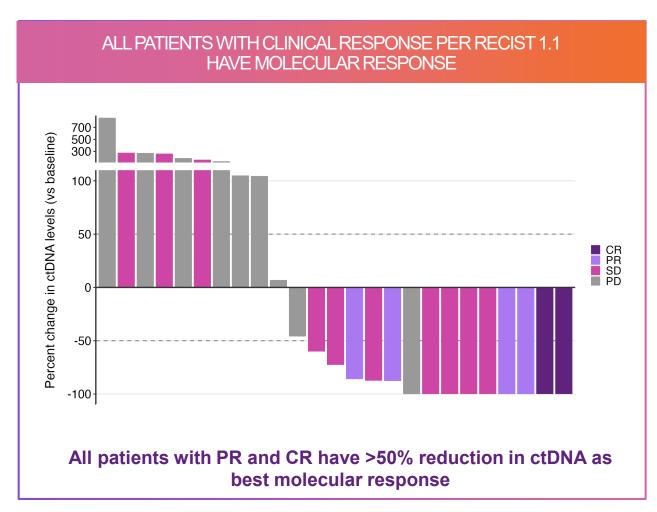


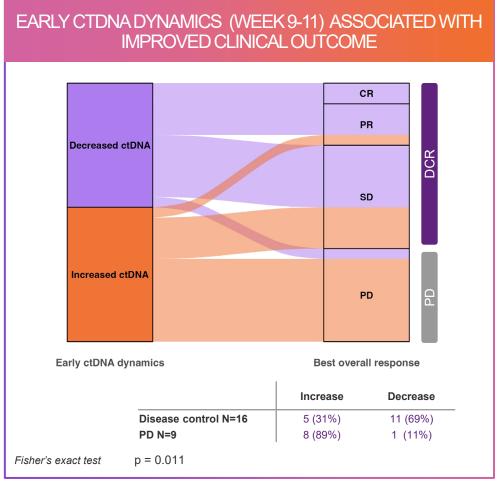
Absolute count at peak visit post-treatment

Fold change, baseline to peak count post-treatment

Note: Ex vivo ELISpot analysing HPV16 E6 and E7 responses with background subtracted n = 36 (n = 24 DCR, n = 12 PD). Data not available for 11 subjects

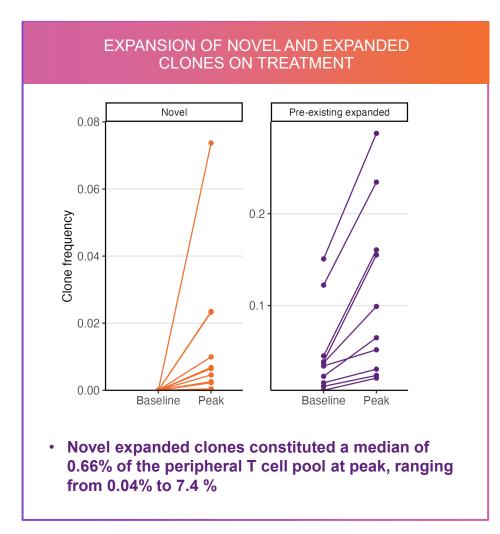
HPV16 circulating tumor DNA dynamics is associated with clinical response

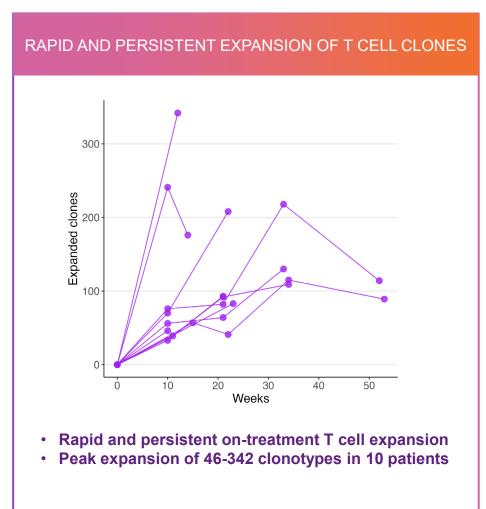




T cell responses remain strong and long-lasting

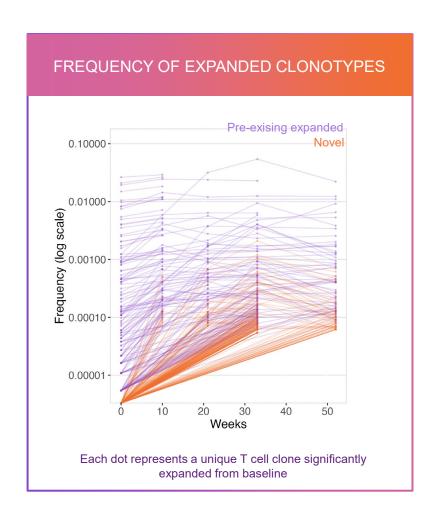
T cell clonotype analysis

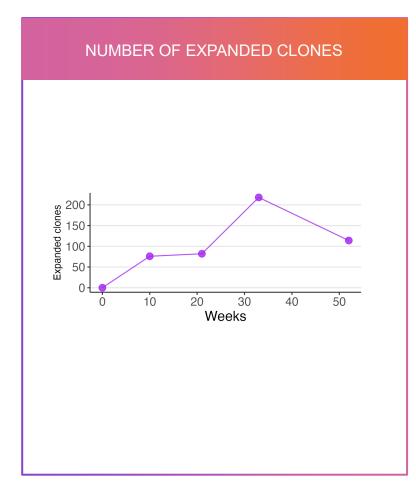




Patient case: longitudinal T cell clonal expansion

Persistent expansion of novel and pre-existing clones throughout the treatment





- A persistent expansion of novel and pre-existing clones throughout the treatment period
- Novel and pre-existing HLA class I-restricted clones were identified by the HPV16 TMAP database, verified as HPV16-specific CD8 T cell clones

C-02 data strongly supports expanding clinical development of VB10.16 in combination with ICI

- Clinical activity observed across all endpoints, with strongest results in PD-L1+ patients with 1 prior line of systemic therapy
- Duration of response data in PD-L1+ patients show potential for competitive positioning in this patient population

Endpoint	All	PD-L1+ and 1 prior line of SACT
ORR	19%	40%
CR	6%	13%
DCR	60%	80%
mDOR, months	17.1	17.1
mPFS, months	4.1	16.9
mOS, months	16.9	>25 N.R.

VB10.16: Finalized / ongoing trials and upcoming catalysts

Asset	Indication	Dose	Phase 1	Phase 2	Phase 3	Next Milestone
VB10.16						
C-01	High Grade Cervical Intraepithelial Neoplasia (HSIL; CIN 2/3)	3 mg monotherapy	Final			Final data presented and published
C-02	r/m Cervical Cancer, ≥2L	3 mg in combination with atezolizumab (Tecentriq®)	Final			Final data to be published (available under CDA)
C-03	r/m head and neck cancer (HNSCC), PD-L1+, 1L	Up to 9 mg in combination with pembrolizumab (Keytruda®)	Enrolling			Recommended Ph2 dose in H2 2024
C-05	Locally Advanced Cervical Cancer (LACC)	TBD. In combination with pembrolizumab (Keytruda®)	Protocol in o	development		Protocol in development. Final design in 2H 2024

VB10.16 is wholly owned by Nykode

VB-C-05 locally advanced cervical cancer



- Clinical collaboration with MSD to evaluate VB10.16 in combination with KEYTRUDA® (pembrolizumab) in patients with HPV16-positive high-risk locally advanced cervical cancer
- Incorporate VB10.16 into the existing treatment regimen of pembrolizumab with chemoradiation, which has recently gained approval for this specific cancer indication



Nykode's individualized cancer vaccine is designed to target a broad range of tumours



Vaccine design

- APC-targeted vaccine technology leverages targeting unit to enhance CD8+ response
- Induces immune response in hard-to-treat patients with low TMB

Sequencing of biopsy tissue

- Proprietary neoantigen selection algorithm optimizes predicted immune response profile
- Strong & broad antigen-specific response, with ~53% immunogenic neoepitopes per patient



Manufacture one vaccine per patient

- pDNA fast and robust manufacturing with high success rate and costeffective manufacturing
- Rapid turnaround time from biopsy to vaccination

Key clinical results

- 2 clinical trials in more than 10 indications in recurrent / metastatic setting
- Broad and durable
 T cell responses in
 clinic, with neoantigen specific T-cell clones
 sustained over 1 year
- Polyfunctional T-cell response predominated by CD8+ T-cells
- Immune responses correlate with clinical responses

뮵

Clinical site

- Broad applicability across tumor types, including CPI-refractory and 'cold' tumors
- Safe and well-tolerated in combination with CPI

*Exclusively out-licensed to Roche and Genentech (2020)

New Patent Granted for VB10.NEO

- VB10.NEO: Nykode's fully individualized neoantigen based vaccine.
- U.S. Patent No. 12,059,459: entitled, "Therapeutic Anticancer Neoepitope Vaccine."
- Patent Expiration: The 20-year expiration date of this patent is January 5, 2037.
- Related Patents: Previously granted to the company in Russia, India, and Australia.



VB10.NEO programs

Safety clearance of 9 mg dose with no safety concerns and no dose limiting toxicities observed

	N-01	N-02		
Indication	r/m Melanoma, non-small cell lung cancer (NSCLC), clear renal cell carcinoma, urothelial cancer or squamous cell carcinoma of the head and neck (SCCHN)	r/m cancer, covering more than ten indications		
Dose	3 mg dose in combination with a CPI	3-9 mg dose escalation, in combination with atezolizumab		
Phase	1/2a	1b		
Status	Finalized Enrolment concluded			
Partnered	Genentech A Member of the Roche Group			

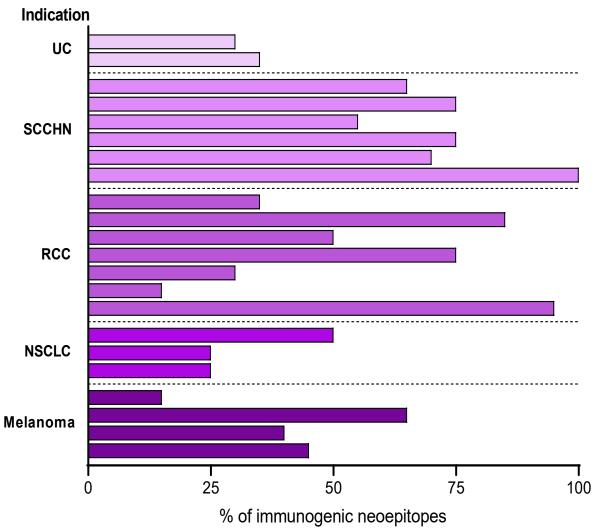
Note: Genentech has an exclusive license to VB10.NEO.

T cell responses to majority of selected neoepitopes

All patients across five indications showed a response to at least one necepitope

On average, 53% of selected neoepitopes were immunogenic, ranging from 3 to all 20 neoepitopes in the VB10.NEO vaccine demonstrating a broad response

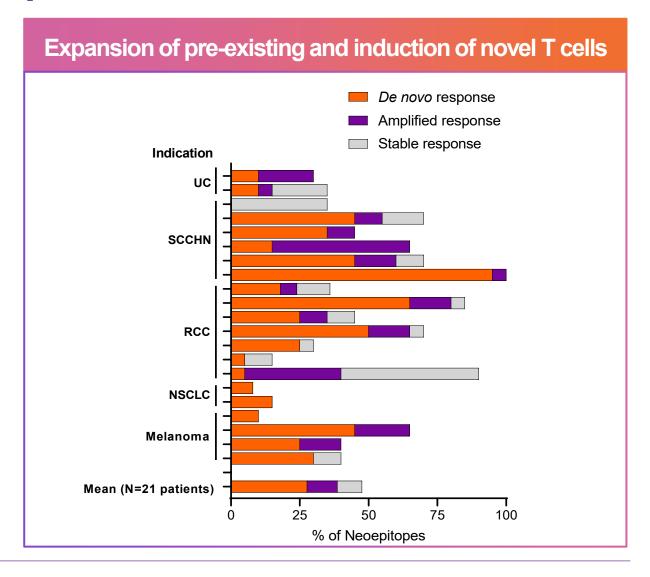
% immunogenic Neoepitopes per patient



VB10.NEO amplifies pre-existing T-cell responses and induces multiple novel T-cell specificities

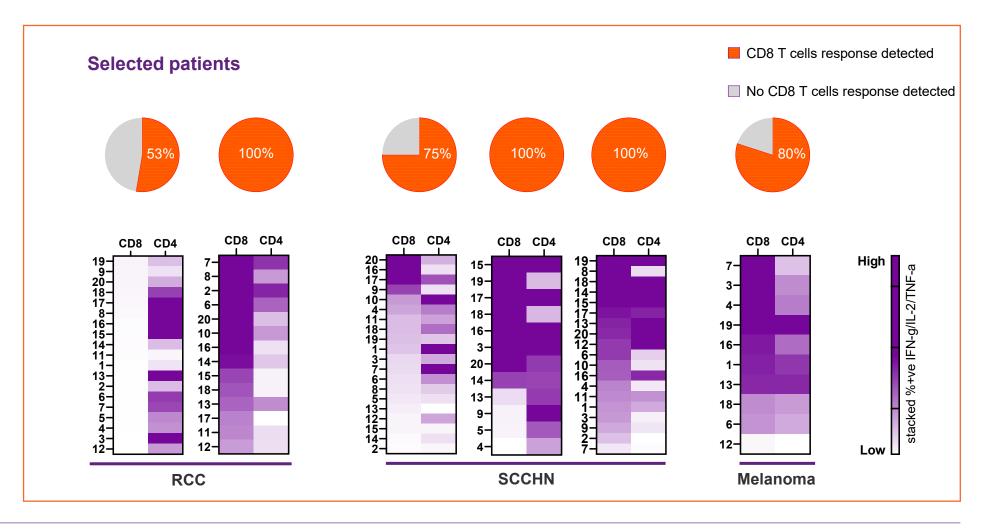
Expansion of both pre-existing and novel T-cell responses in most patients (at least one time point post vaccination)

- 20/21 (95%) de novo expanded
- 14/21 amplification of pre-existing



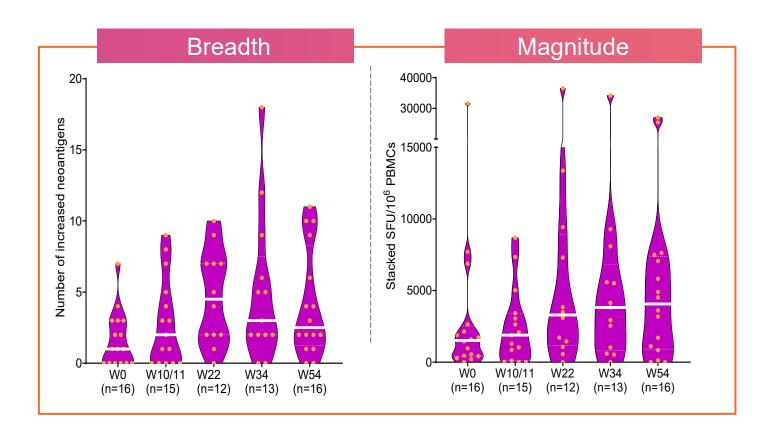
Preliminary immune phenotyping shows that the majority of neoepitopes activates CD8 T cells

- T cell responses are characterized by both CD8 and CD4 T cells
- The majority of tested neoepitopes activated functional CD8 T cells in all subjects analyzed



Multiple vaccinations boost the breadth and magnitude of functional T cell responses

Patients completing 1-Year of treatment



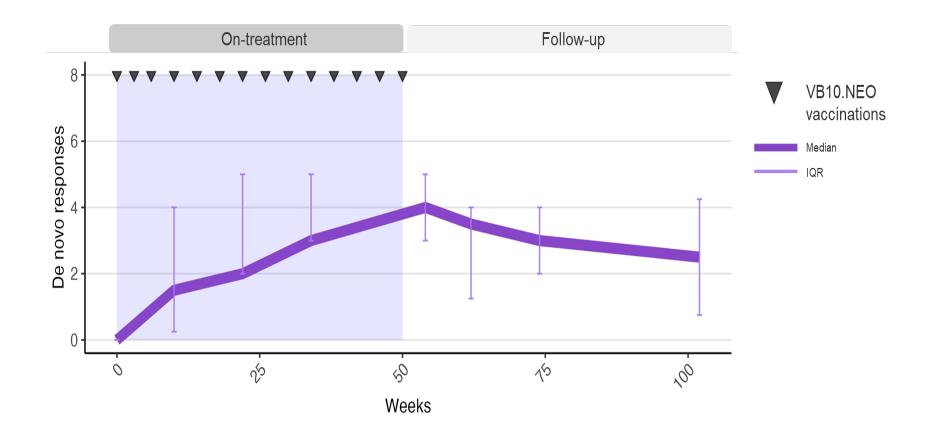
Increase in the **breadth** and **magnitude** of functional T cell responses observed over time.

Breadth: Number of vaccine-induced NeoAg (de novo or amplified)

Magnitude: Stacked IFN-γ response of all immunogenic NeoAg

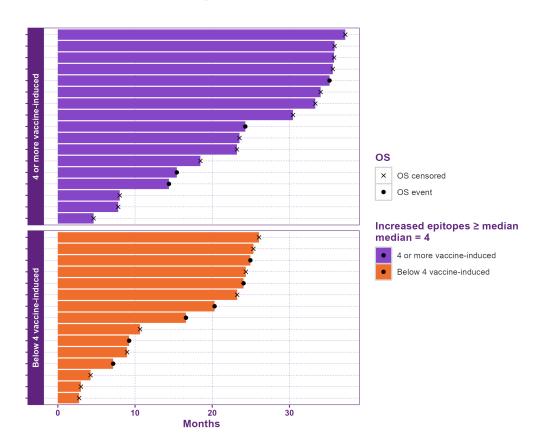
Vaccine-specific T cells remain functional and immunogenic up to 1-year after last vaccination

VB10.NEO induces a favorable and long-lasting T cell memory phenotype

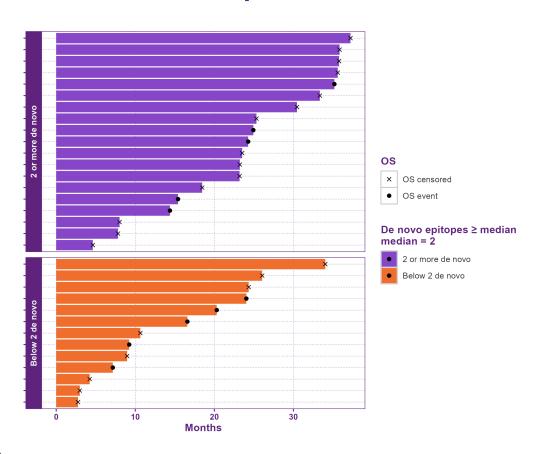


T cell responses per patient

Total T cell responses



De novo T cell responses



Patients grouped in lower and higher than median immune responses

Solid manufacturing chain

- √ 100% successful vaccine production
- √ Robust supply chain



Safety

- ✓ Safety profile similar to checkpoint inhibitor monotherapy
- ✓ No increase in immune-related adverse events

NeoSELECT

- ✓ High fraction of immunogenic neoantigens
- ✓ Strong ability to select neoantigens across different tumor entities



VB10.NEO Key Differentiators

Immune response



- ✓ Induces broad and strong T cell responses
- ✓ Long-lived and persistent immune responses

Strong partnership

- √ Validated technology
- ✓ Unique targeting module



Competitive player



- √ Well-tolerated across trials and in different combinations
- ✓ Within the validated field of personalized vaccines



Nykode's APC targeting technology can leverage mRNA vaccines and presents opportunity for platform expansion



Targeted delivery via APCs using Nykode's technology has been shown to induce broader and stronger CD8+ immune responses vs. existing 'antigen-alone' approaches.

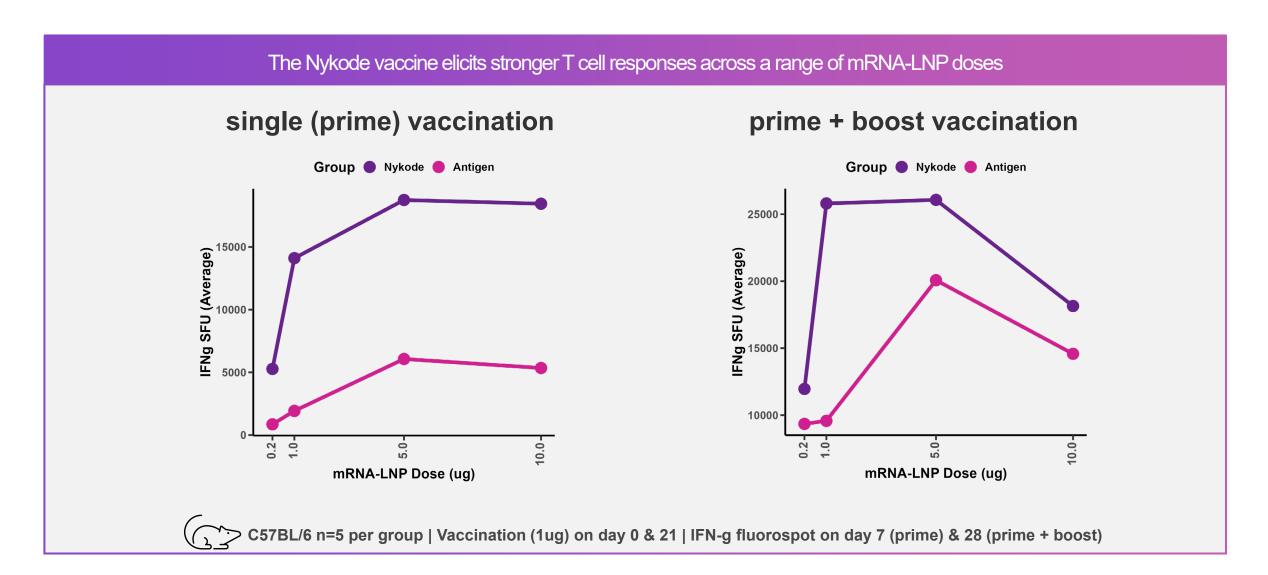


Preclinical studies have demonstrated that Nykode's APC-targeted vaccines delivered as mRNA improves the number of immunogenic antigens vs. 'antigen-alone' approaches

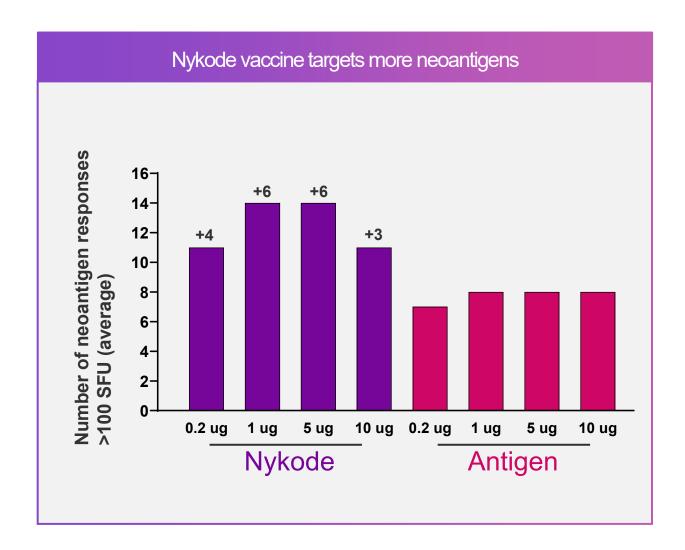


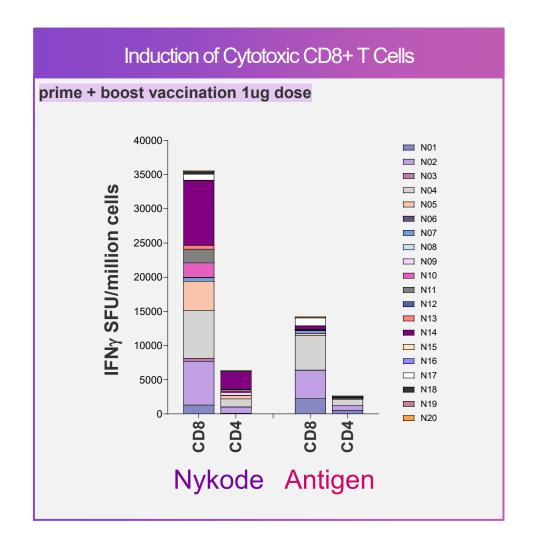
The potential to leverage Nykode's APC targeted approach across vectors and formulations into an expanding range of indications presents a significant growth opportunity for Nykode's broad oncology platform

The Nykode vaccine elicits stronger T cell responses

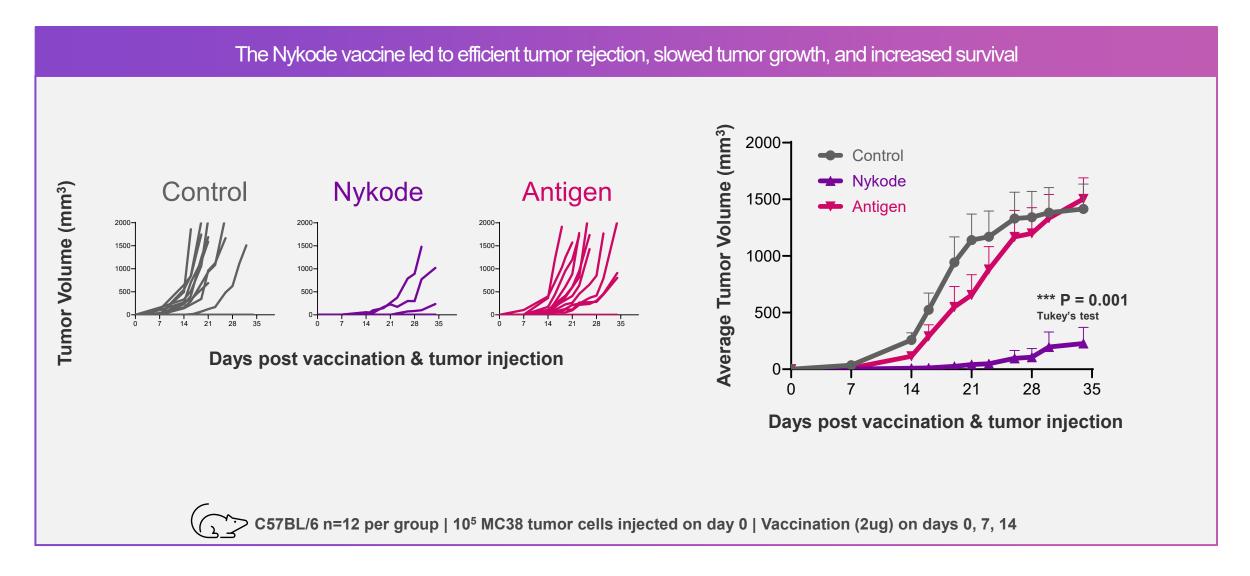


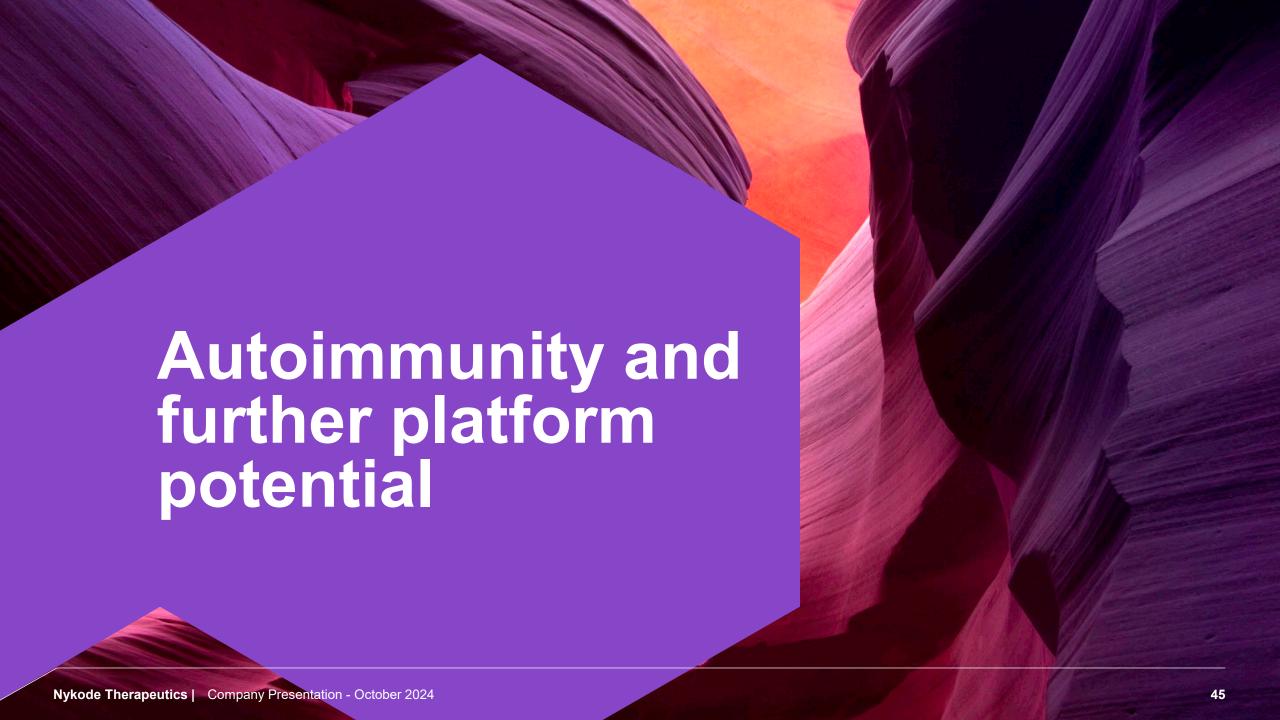
The Nykode vaccine elicits broader T cell responses that are biased toward cytotoxic CD8+ T cells





The Nykode vaccine provides superior tumor control





Strong rationale for moving into Immune Tolerance



Autoimmune disease
therapy relies on broadly
immunosuppressive
therapies which leaves a
great unmet medical
need in a growing market



Inverse vaccines present a new promising avenue with potential for long-lasting efficacy and limited side effects



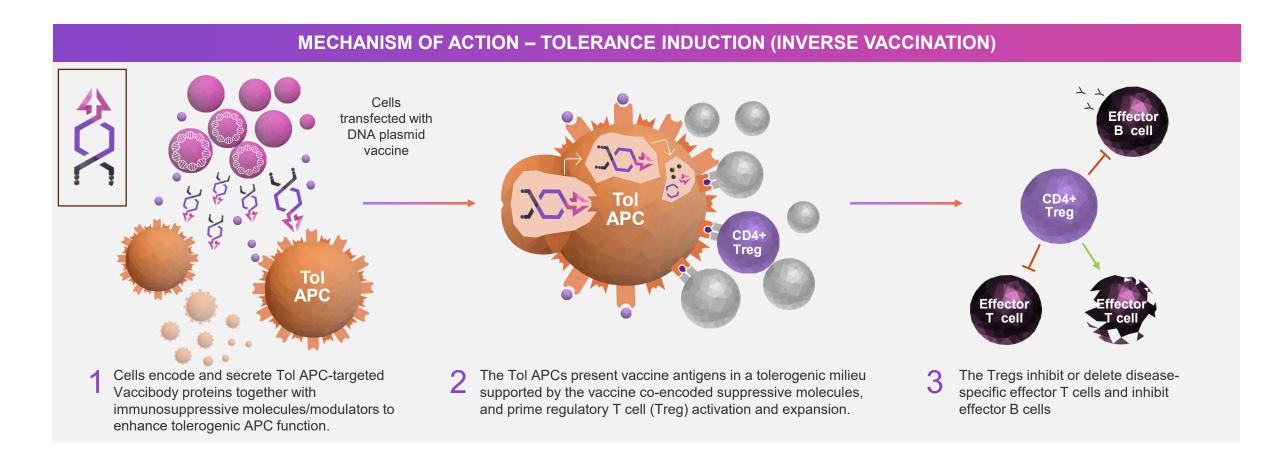
The field is gaining traction and partnership interest from major players, yet to see first regulatory approval

Nykode's unique approach leveraging APC-targeting technology offers a differentiated solution that could become a first- or best-in-class therapy.

Recent autoimmunity updates further substantiate the potential of Nykode's APC-targeted platform

- New data highlight the versatility and effectiveness of Nykode's APC-targeting technology within the broad field of immune tolerance
 - Efficacy in therapeutic setting with two different APC-targeting units
 - Improved efficacy compared to antigen alone
- As part of a step to advance these efforts, Nykode is establishing a subsidiary focusing on immune tolerance

Induction of antigen specific tolerance can be achieved by targeting disease causing epitopes to tolerogenic APCs



Modular design with multiple targeting and 4th modules able to ensure antigen-specific immune tolerance



Module 1: Multiple targeting units for receptors on tolerizing APCs identified including natural ligands and other targeting molecules

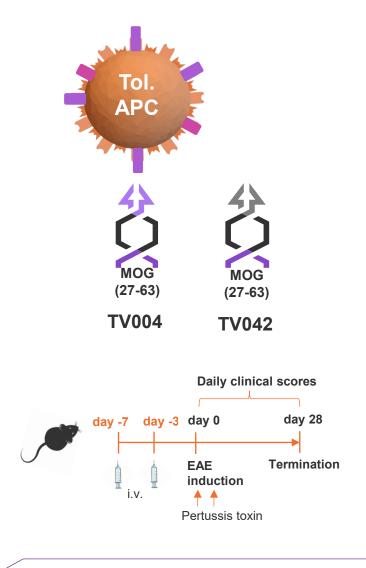
Module 3: Auto-antigens or allergens known to elicit unwanted immune responses identified

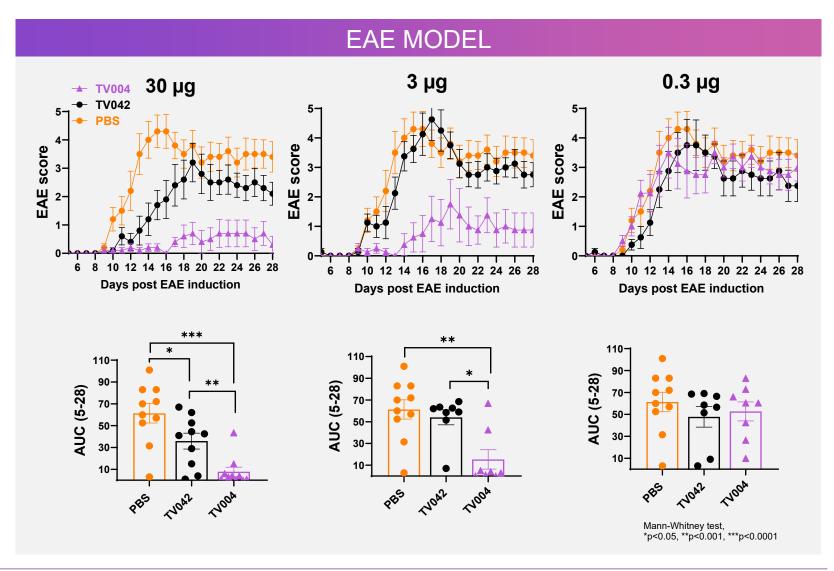
Cytokine/ immune modulator

Module 4: Cytokines or modulators playing key roles in mediating anti-inflammatory immune responses

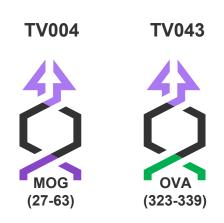
- Numerous exploratory vaccines built on above modules and evaluated experimentally
- Several patent applications covering these concepts filed

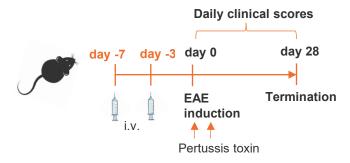
APC targeting is required for effective disease protection

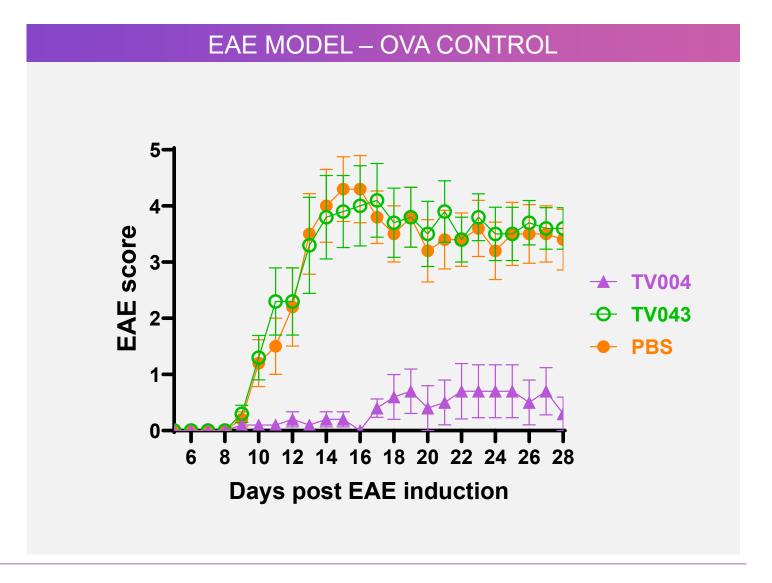




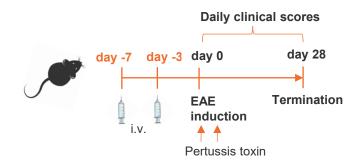
Vaccibody delivers Ag-specific suppression of EAE

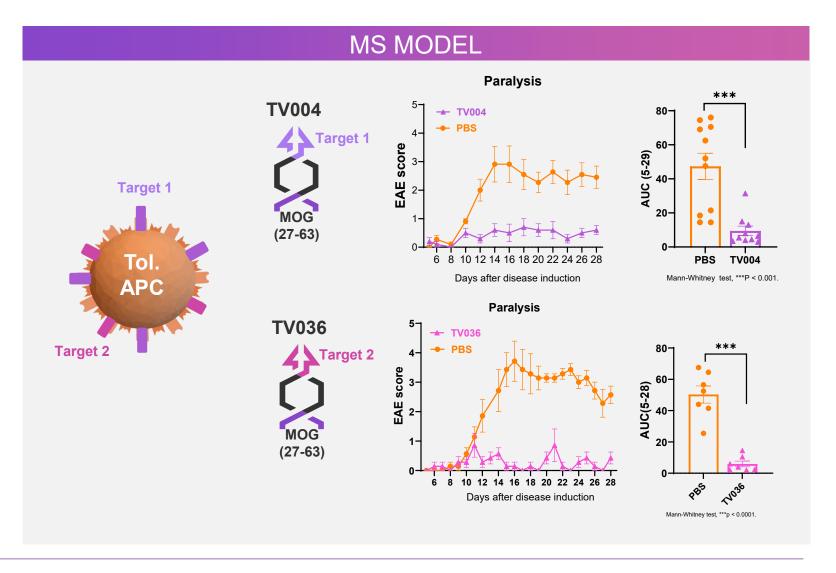




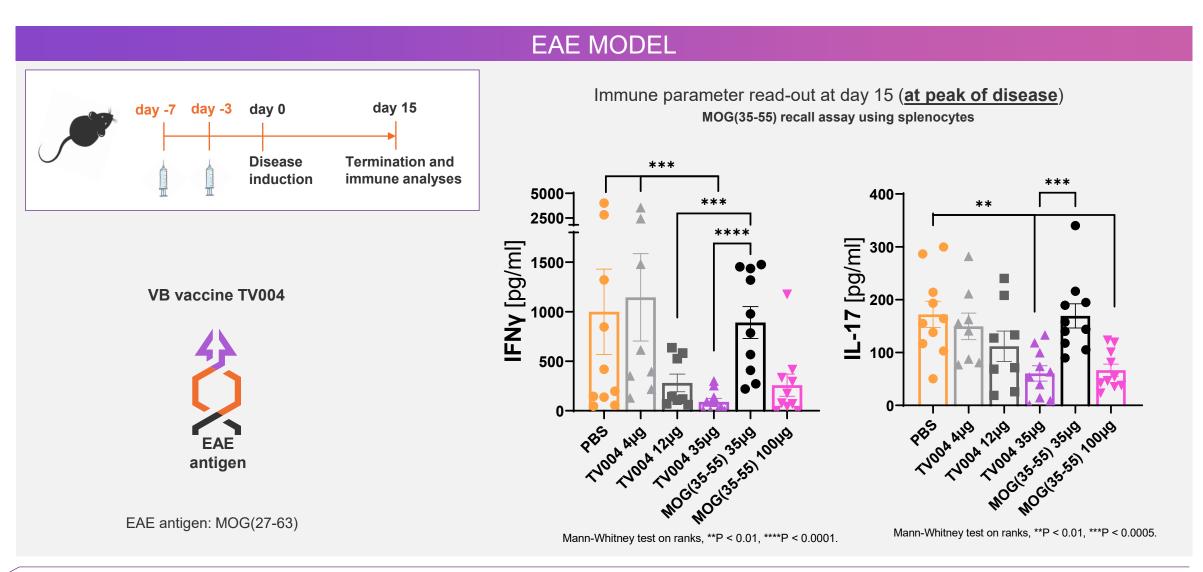


Disease prevention in the EAE model can be achieved by targeting two different receptors on tolerizing APCs



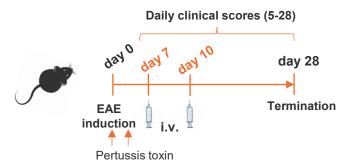


Dose-dependent decrease in disease associated cytokines induced by Nykode's inverse vaccines, differentiated from Ag alone

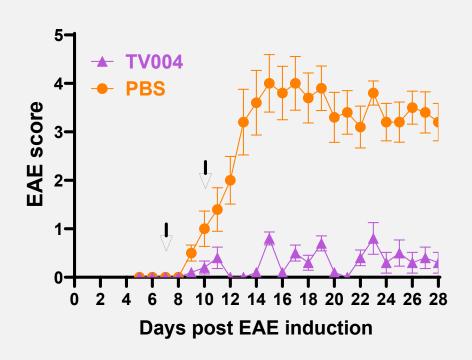


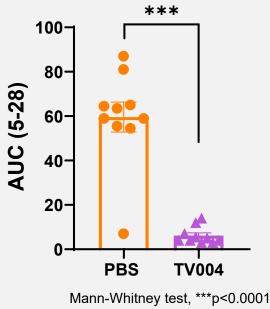
Nykode vaccine prevents EAE disease in an early therapeutic setting

MOG (27-63)



EAE MODEL - EARLY THERAPEUTIC DELIVERY





Advancements highlighting the unique benefits of Nykode's APC-targeted platform for autoimmunity treatment

Demonstrated Protection

Nykode's inverse vaccines
have demonstrated protection
against disease in both
prophylactic and therapeutic
contexts.

Dependent on APC targeting

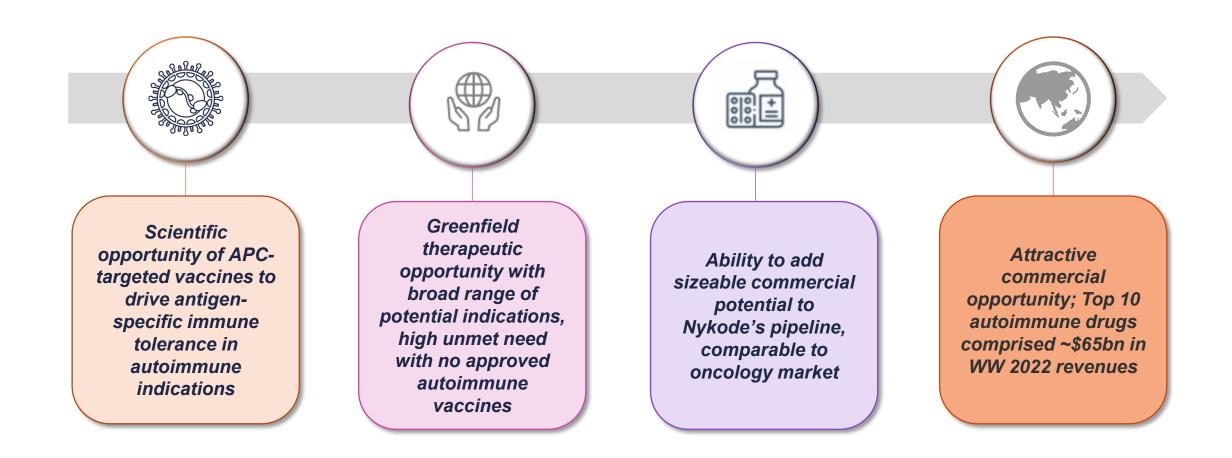
The effects were shown to be driven by Nykode's selective APC receptor targeting, antigenspecific and dose-dependent.

Versatile Format

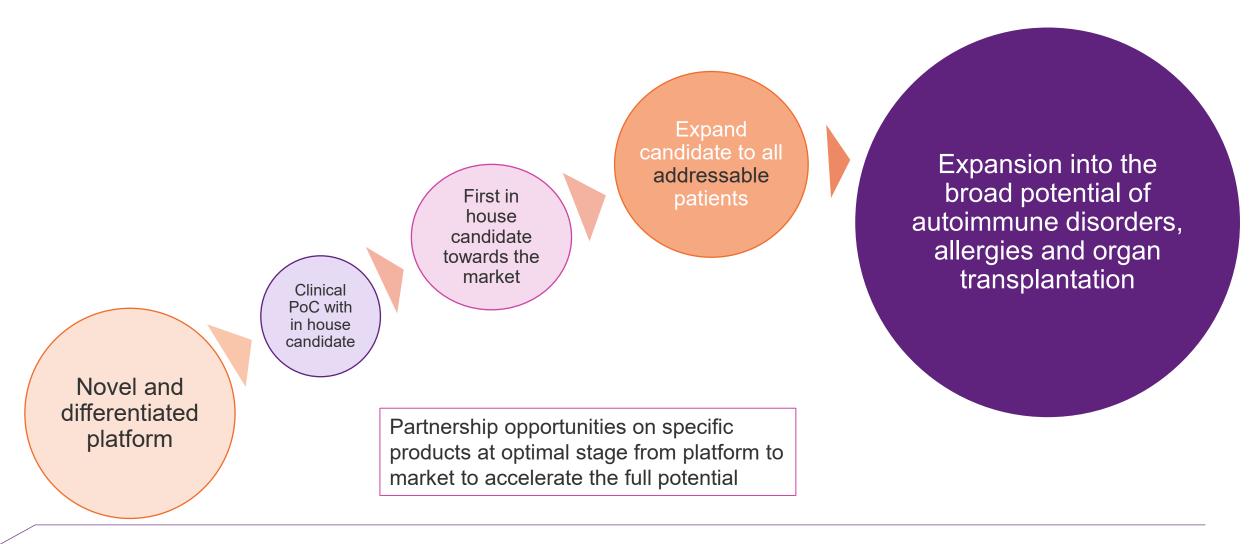
The potent tolerizing responses were reproducible with different targeting units, demonstrating the flexibility of Nykode's platform.

Results support potency and versatility of Nykode's APC-targeted platform

Autoimmune indications are an attractive platform expansion category



Nykode's successful business model validated and ready to accelerate development in autoimmune diseases



Competition

✓ Limited competition within antigen specific tolerance



Opportunities



- ✓ Autoimmune disease
- ✓ Allergies
- ✓ Organ transplantation

Partnership opportunities

- ✓ New platform allows product specific collaborations
- ✓ Early interest from potential Pharma partners



Tolerance

Highlights



Medical Need

- √ High unmet medical need areas
- ✓ Existing therapies are broadly immune suppressive

Preclinical data



- ✓ Multiple exploratory vaccines designed successfully
- ✓ Positive data in autoimmune disease models of multiple sclerosis and type 1 diabetes



Platform fit

- ✓ Nykode APC targeted platform uniquely positioned to target antigens to tolerizing DCs
- ✓ Addition of immune-inhibitory cytokines (4th module)



Nykode is dedicated to fill the gaps and offer a sustainable cancer vaccine platform

CONTROL OF WHICH CELLS TAKE UP THE ANTIGEN AND HOW IT IS PRESENTED TO T CELLS THROUGH APC-TARGETING

Superior immunogenicity

- Broad response to multiple epitopes and reduced risk of tumor escape
- Proven ability to break tolerance against tumor-associated antigens
- Strong and broad CD8 T cell responses

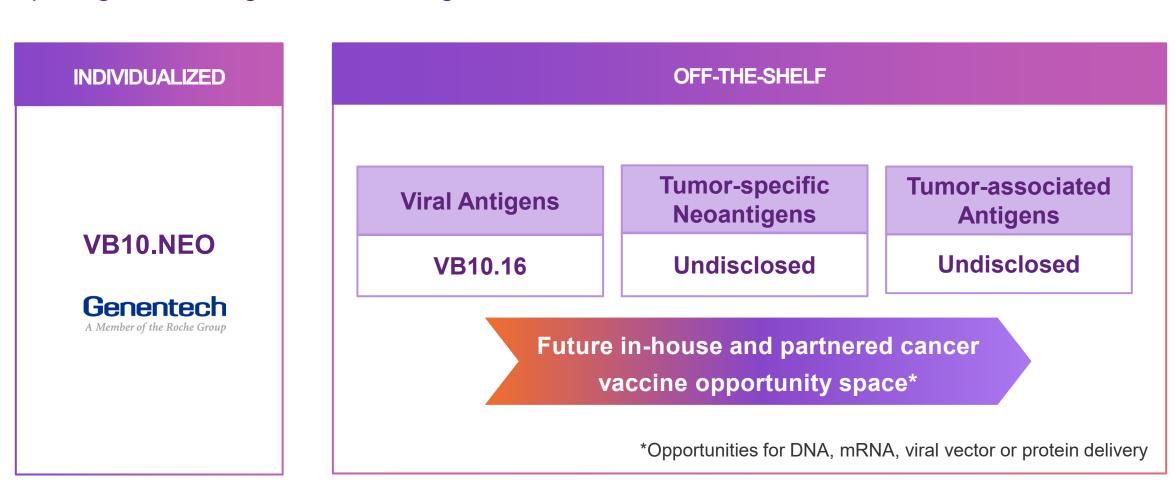
Favorable kinetics

- Fast onset
- Long durability
- No sign of exhaustion of T cells
- No restrictions for repetitive dosing

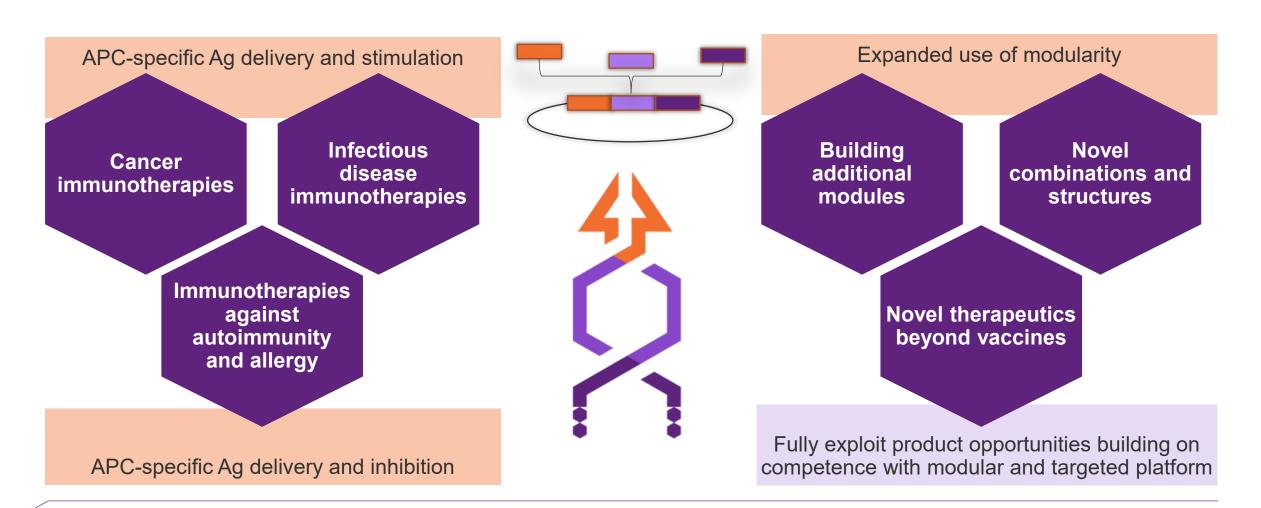


Unlocking possibilities for a future offering all cancer patients a vaccine at diagnosis

Exploring the full range of cancer antigens



Nykode's modular platform is designed to unlock multiple applications across targets and therapeutic areas





Income Statement

Amounts in USD '000	Q2 2024	Q2 2023	YTD 2024	YTD 2023
Revenue from contracts with customers	544	5,000	1,371	8,126
Other income	40	100	229	281
Total revenue and other income	584	5,100	1,600	8,406
Employee benefit expenses	5,763	5,143	14,585	11,800
Other operating expenses	6,040	11,354	13,269	22,222
Depreciation	568	542	1,138	1,007
Operating profit (loss)	(11,787)	(11,939)	(27,392)	(26,622)
Finance income	2,856	2,537	5,101	5,845
Finance costs	556	821	3,645	1,439
Profit (loss) before tax	(9,487)	(10,223)	(25,936)	(22,216)
Income tax expense	(2,099)	(1,012)	(3,603)	(2,643)
Profit (loss) for the period	(7,388)	(9,211)	(22,333)	(19,572)

Revenue from contracts with customers

- R&D activities under Genentech and Regeneron agreements
- \$0.5m (Q2 2024) and \$1.2m (H1 2024) under Genentech agreement
- \$0.1m (Q2 2024) and \$0.2m (H1 2024) under Regeneron agreement

Other income

 Government grants from SkatteFUNN and Research Council of Norway

Employee benefit expenses

• Increase due to growth in organization

Other operating expenses

 Reduction mainly due to finalization of enrolment under N-02 trial

Finance income/costs

Mainly interest income and unrealized currency loss

Balance Sheet

Amounts in USD '000	30/06/2024	31/12/2023
ASSETS		
Non-current assets		
Property, plant and equipment	4,058	4,413
Right-of-use assets	5,226	6,104
Intangible assets	72	70
Other non-current receivables	30,501	31,923
Total non-current assets	39,857	42,510
Current assets		
Trade receivables	-	-
Other receivables	3,486	3,073
Cash and cash equivalents	136,534	162,602
Total current assets	140,020	165,675
TOTAL ASSETS	179,877	208,185

Cash and cash equivalents

Strong cash position of \$136.5m at June 30, 2024

Other non-current receivables

- Mainly reflects the NOK 325 million payment to the Norwegian Tax Authorities (NTA) in the fourth quarter of 2023 following the decision by the NTA on the tax treatment of upfront payments received under a license agreement entered into in 2020
- Nykode has appealed the decision to the Norwegian Tax Administration (Norw: Skatteklagenemda)
- Receivable is in NOK and USD equivalent will fluctuate with exchange rate movements

Balance Sheet - contd.

Amounts in USD '0008	31/03/2024	31/12/2023
EQUITY AND LIABILITIES		
Equity		
Share capital	367	367
Share premium	128,986	128,986
Other capital reserves	18,043	15,395
Other components of equity	(3,044)	(3,048)
Retained earnings	7,726	29,559
Total equity	152,078	171,259
Non-current liabilities		
Non-current lease liabilities	3,389	4,269
Non-current provisions	-	2
Other non-current liabilities	877	-
Deferred tax liabilities	8,444	12,047
Total non-current liabilities	12,710	16,318
Current liabilities		
Government grants	-	104
Current lease liabilities	1,397	1,457
Trade and other payables	3,417	7,064
Current provisions	2,986	3,750
Current contract liabilities	7,289	8,233
Income tax payable	-	-
Total current liabilities	15,089	20,608
Total liabilities	27,799	36,926
TOTAL EQUITY AND LIABILITIES	179,877	208,185

Equity

- Total equity of \$152m as per June 30, 2024
- Equity ratio of 85%

Contract liabilities

- Payments received/due for services not rendered under the Genentech agreement
- Invoicing follows milestone payments
- Revenues recognized as services are delivered
- Contract liability of \$7.3m per June 30, 2024, down from \$8.2m per December 31, 2023, in line with revenues recognized

Upcoming milestones

Oncology



- Recommended Phase 2 dose in PD-L1+ patients with 1st line recurrent/metastatic advanced head and neck cancer (C-03 trial)
 - H2 2024

Autoimmune



- Update on Nykode's inverse vaccine technology platform
 - Q4 2024

Other



- Update on Nykode's APC targeted vaccine technology delivered by mRNA
 - Q4 2024

Our conviction in Nykode's platform has never been stronger





Differentiated immunotherapies targeting antigens to Antigen-Presenting Cells (APCs) direct tailor-made immune responses with focus on oncology and autoimmune diseases



Clinical durability and survival data further supported today by long lasting immune response with both VB10.16 and VB10.NEO - including differentiated long post-treatment immune responses



- Focused plan to progress VB10.16 towards patients
- Early-stage cancer setting supported by safety profile, clinical responses and long-lasting immune responses presents significant upside potential across our oncology platform
- Our data indicate opportunities for expanding our cancer vaccine platform into a broad range of tumor antigens, supported by today's breaking tolerance data



Unlocking Nykode's autoimmune disease area which could constitute a potential new therapeutic vertical



Well-capitalized with a cash position of \$136.5m at June 30, 2024

UNLOCKING THE FUTURE OF MEDICINE

Contact:

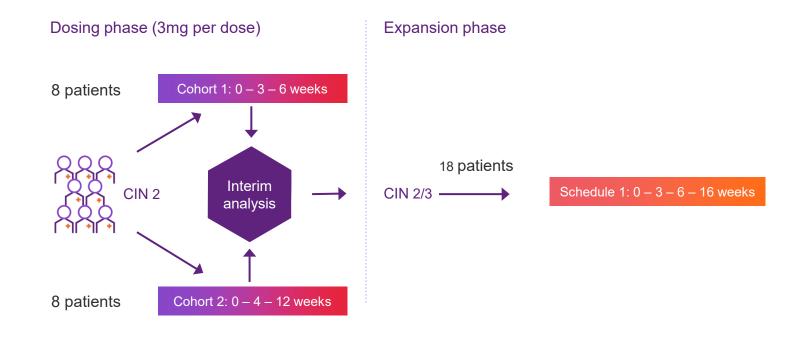
Alexandra Deschner
Head of Investor Relations
IR@nykode.com



VB C-01: First trial with VB10.16 as monotherapy for treatment of HPV16+ precancerous lesions

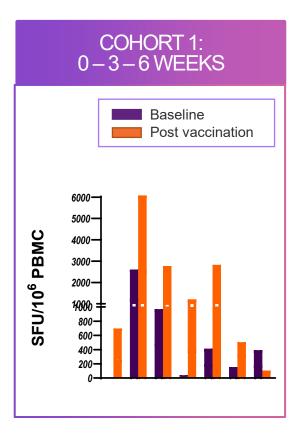
VB C-01

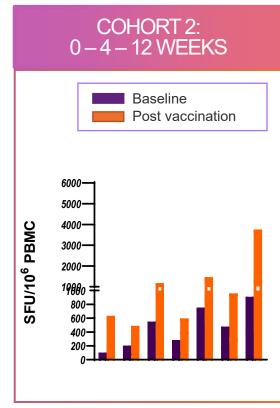
Exploratory, open labelled, multi-centre study in patients with HPV16+ High Grade Cervical Intraepithelial Neoplasia (HSIL, CIN 2/3)

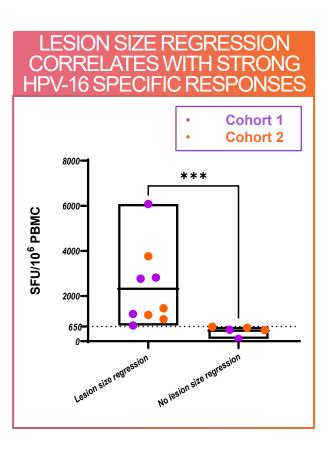


VB10.16: Strong correlation with strength of induced HPV16-specific immune response and lesion size reduction

- 13 of 14 patients showed increased T cell responses after vaccination with VB10.16
- Strong correlation between strength of T cell responses (>650 SFU/mill) and lesion size reduction



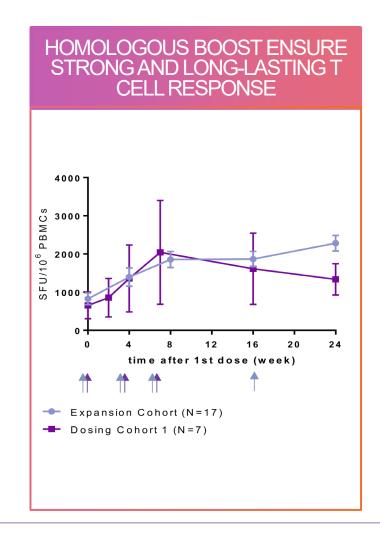


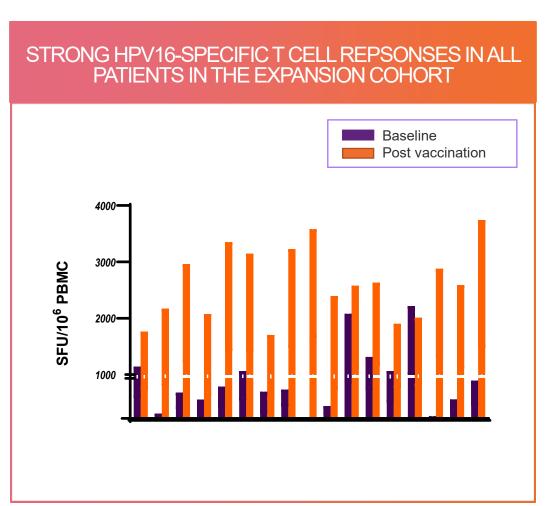


VB10.16: homologous booster dose induced strong T cell responses in all patients in the expansion cohort

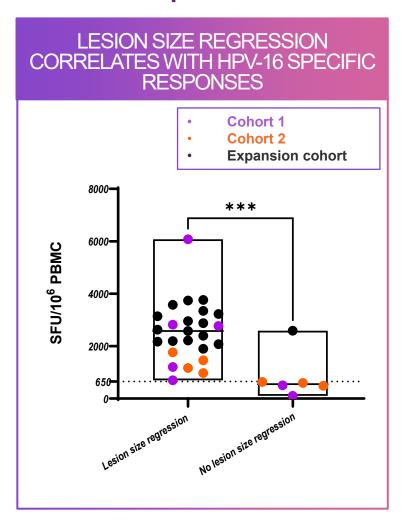
 The vaccination regimen from cohort 1 (Q3W) plus a booster vaccination at W16 was introduced in the Expansion Cohort to make sure at patients could have a strong T cell response

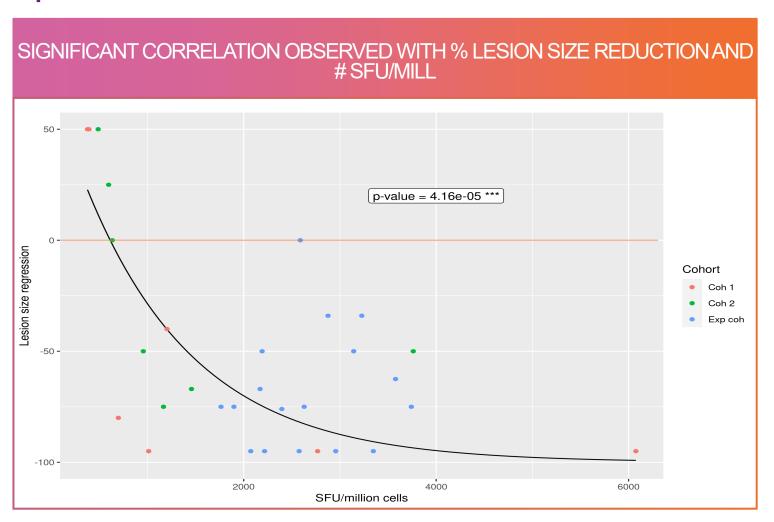
 All patients in the expansion cohort achieved a strong T cell response (>650 SFU/mill)





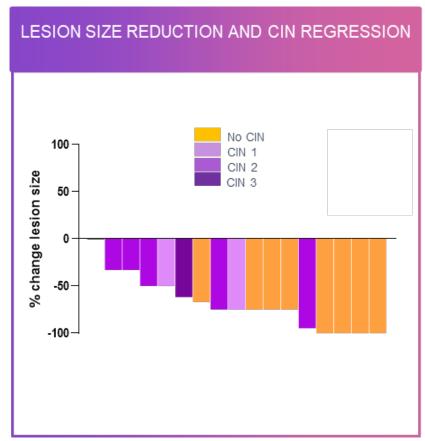
VB10.16: highly significant correlation between vaccine induced HPV16-specific T cell responses and lesion size across all cohorts

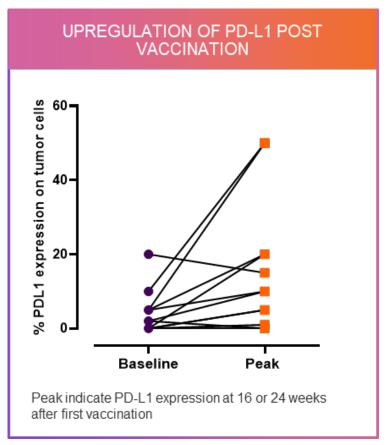




Promising clinical data as monotherapy in pre-cancerous lesions

- Lesion size reduction observed in majority of subjects (16 of 17) in the Expansion cohort
- CIN regression to CIN1 or no CIN in 10 subjects
- HPV16 and/or p16 clearance in 8 subjects
- Upregulation of PD-L1 in lesions post-vaccination - scientific rationale for combination with anti-PD(L)1 inhibitor in HPV16+ cancers

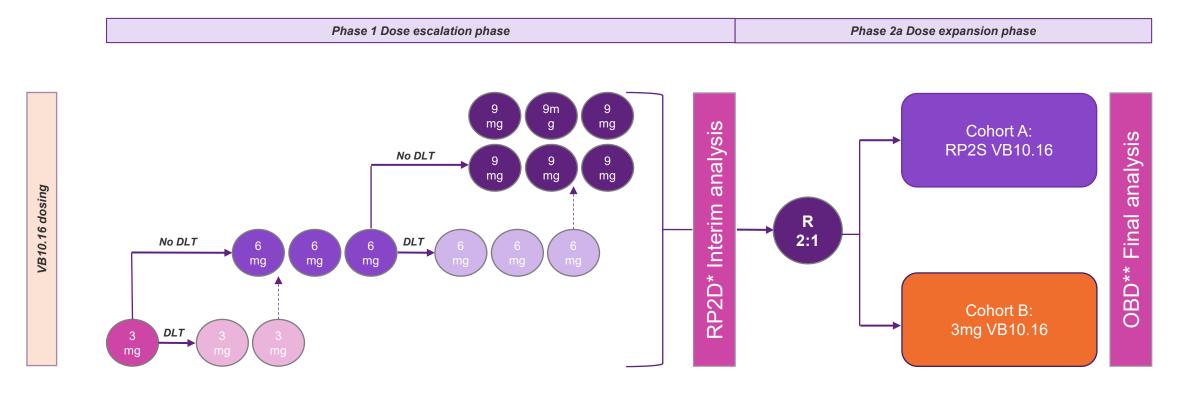






VB-C-03 Clinical trial design

Combination treatment of VB10.16+pembrolizumab in 1L HPV16+R/M HNSCC



Pembrolizumab 200mg Q3W dosing in combination with VB10.16. Pembrolizumab 200mg Q3W or 400mg Q6W dosing second year